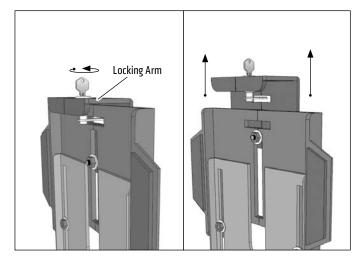
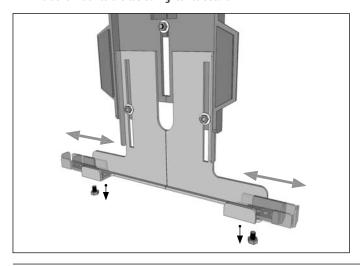


TAB4XLKL-B

1 To size the tablet holder to your tablet, begin by unlocking the top of the tablet holder with the key and push up on the locking arm.



3 Unscrew the screws at the bottom sides of the holder to adjust the tablet holder's width to the tablet. Tighten to secure.



Safety Precautions

Arkon Mounts is not responsible for any damages caused to your device or yourself due to the installation or use of this tablet holder.

Package Contents:

TAB4XLKL-B – Extra Large Universal Metal Locking Tablet Holder with Key Lock and Keys

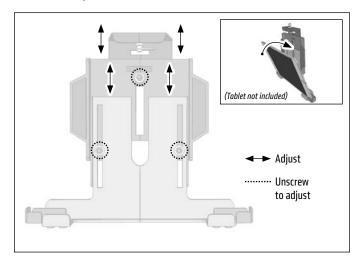
Optional (for converting locking tablet holder to NON-LOCKING option): SPRMLGKNOBNL – Large Robust Shaft Knob (see page 2)

Device Compatibility: Fits tablets 10"-12.9" in screen size

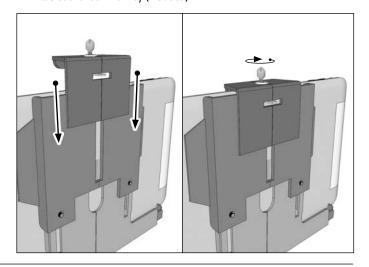
Mounting pedestals sold separately.

Tools Needed: 7mm and 10mm socket wrenches

Unscrew the three screws/washers at the back/center of the holder to adjust the tablet holder's height to the tablet (not included). Retighten the screws/washers to secure.




4 To lock down tablet, close down on the locking arm on the top of the tablet and lock with key (included).



ARKON MOUNTS

Consumer Hotline: USA (800) 841-0884 INT'L (626) 254-9005 Monday - Friday 9am - 5pm, PST www.arkon.com Arcadia, CA 91006 USA Designed in USA | Made in USA © Copyright 2020 Arkon Resources, Inc.


To convert the metal locking tablet holder to a NON-LOCKING option:



Remove nut from the center of the front of the holder.



Re-insert screw to the front of the holder.



Pull screw out from the back of the holder.



Attach knob to screw on the back of the holder.

Safety Precautions

Arkon Mounts is not responsible for any damages caused to your device or yourself due to the installation or use of this tablet holder.



Consumer Hotline: USA (800) 841-0884 INT'L (626) 254-9005

www.arkon.com Arcadia, CA 91006 USA Designed in USA | Made in USA Monday - Friday 9am - 5pm, PST © Copyright 2020 Arkon Resources, Inc.